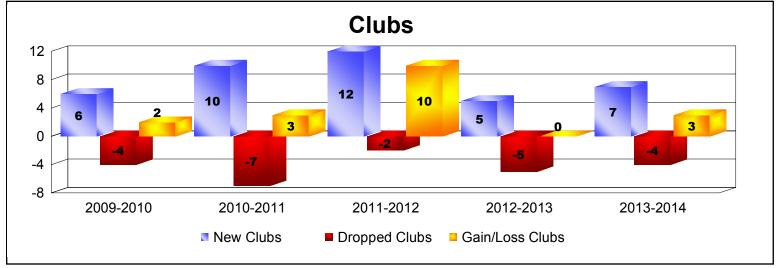
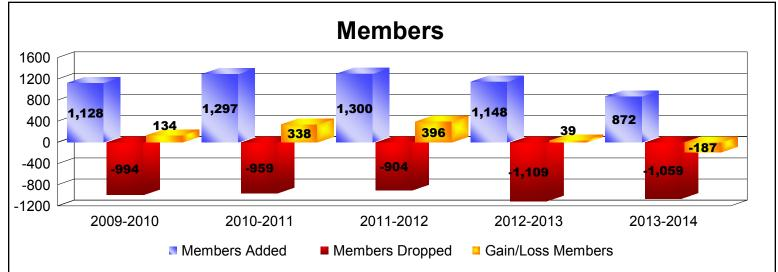
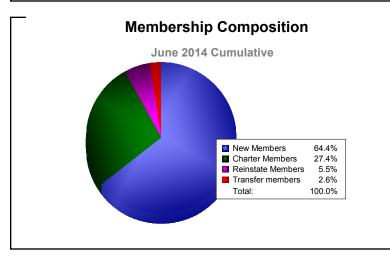
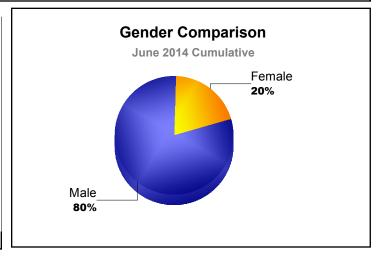
District 324B2 As of June 2014 Cumulative

Year	New Clubs	Dropped Clubs	Gain/ Loss Clubs	New Members	Charter Members	Reinstate Members	Transfer Members	Total Member Added	Total Members Dropped	Gain/ Loss Members
2009-2010	6	-4	2	838	222	52	16	1128	-994	134
2010-2011	10	-7	3	990	257	40	10	1297	-959	338
2011-2012	12	-2	10	927	323	42	8	1300	-904	396
2012-2013	5	-5	0	894	153	98	3	1148	-1109	39
2013-2014	7	-4	3	562	239	48	23	872	-1059	-187
Average	8	-4	4	842	239	56	12	1149	-1005	144









MBR0065 Page 1 of 1 9/2/2014 12:30:32PM